NHPIC Economy Title 24 Airtight Series 6" Vertical Double Wall Housing with Wall Wash Trim

Quad/Triple Compact Fluorescent

ENORALIGHTING.

Type

Project

Catalog No.

Lamp/Wattage

PRODUCT DESCRIPTION

New Contruction designed for use in insulated ceilings, can be in direct compact with thermal insulation and meets air tight (AT) standards. Uses electric compact fluorescent ballast to meet stringent energy requirements. The six-inch downlight is rated for use with one quad or triple 4-pin vertically configured compact fluorescent lamp. A wide choice of trims is available.

CONSTRUCTION

Mounting Frame

One piece 0.050 galvanized steel die cut frame.

Housing

Inner housing is 0.040 steel housing adjusts from 5/8" (Min) to a maximum ceiling thickness of 1-5/8". Integral spring brackets remain flush with housing. Outer housing restricts airflow from room into ceiling plenum to <2 CFM (cubic feet per minute) in accordance with Washington State Energy Code requirements.

Socket Plate

Galvanized steel socket plate adjust inside housing for optimum light performance. One 4-pin push in socket.

Bar Hangers

Two 13-3/4" to 24" adjustable bar hangers with nails are included on frame. Bar hangers are parallel to junction box, but can be repositioned 90° perpendicular to junction box if desired. Bar hanger foot contoured to align to bottom of construction joist. A T-Bar notch allow for easy installation in a suspended ceiling.

Junction Box

Prewired 25 cubic inch .064" thick galvanized steel, with seven 7/8" knockout, four Romex® pryouts, and snap on covers. All leads are #18AWG wire, the ground wire is connected to the bottom, and quick connectors are supplied on all leads. Through branch circuit wiring, (4-in, 4-out)

Lamp

One quad or triple tube lamp 13-42W ordered separately.

Ballas

Thermally protected, electronic high power factor, single tap input voltage ranging from 110V – 277V, 0.358 Ampere - 0.1552 Ampere, 50/60Hz with end of life protection. Class P, 42 Watts maximum

 Starting Temperature
 0° F - 18°C

 Operating Ambient Temperature
 75°C (Max)

 Start Rating
 >50,000

 Power Factor
 HPF

 Flicker
 <3%</td>

 THD
 <10%</td>

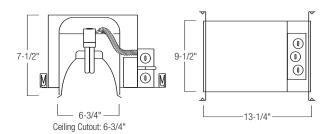
(For magnetic ballast consult factory.)

Optional Accessories

FS Fuse 2A NRA-28 27" Flat Bar Hanger E2 120/277V Ballast

NR-30 Optional Color Rings (B, C, G, W for NTA Trims) NOR-30 Oversize Color Rings (B, C, G, W for NTA Trims)

DIMENSIONS



Cut out: 6-3/4" Height: 7-1/2" Housing Length: 13-1/4" Housing Width: 9-1/2"

Trim

Half moon wall washers are for side wall illumination.

Optional Dimming

A variety of dimming ballast option are available in 13-26W. Each option requires a controller that is compatible. Specify suffix.

D10 Universal Technologies 0-10V (4Wire),

MX1 Advance Mark X 120V (2Wire), (Specify Wattage)

MX2 Advance Mark X 277V (2Wire), (Specify Wattage)

M7 Advance Mark 7 (4Wire),

L51 Lutron SE 5% 120V (3Wire), (Specify Wattage)

L52 Lutron SE 5% 277V (3Wire). (Specify Wattage)

Optional Emergency

 $90\,$ minutes, $650\,$ lumen battery backup must be ordered separately and installed apart from the housing in an accessible location.

Labels and Listings

UL Listed for damp location CUL Certified State of California Title 24

Washington State ASATME-283 for Air-Tight Energy Star Rated (Electronic ballast only)









Create a complete fixture/trim catalog number: Example: NHPIC-2642ELATM7 / NTA-103B

Housing - select one box from each column				Options			
Catalog No.	Lamps	Wattage	Ballast	Dimming		Emergency	Fuse
NHPIC-	1	26-42	ELAT (120V)	D10	M7		FS
			ATE2 (120/277V)	MX1	L51		
				MX2	L52		

Catalog No.		Baffle	Reflector	Ring
NTA-86	NT-25	В	В	В
NTA-87	NTA-103	W	С	W
NTA-88			G	
NTA-89			W	

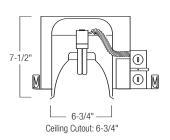
Reflector Finishes: B = Black, C = Chrome, G = Gold, W = White Baffle Finishes: B = Black, W = White

Ring Finish: W = White



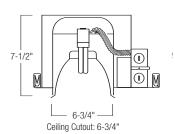
WALL WASH TRIMS

NT-25 Wall Wash with Metal Ring





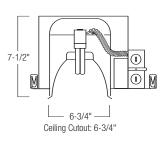
NTA-88 Black Cone Reflector Wall Wash

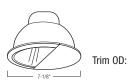




Trim OD: 7-1/4"

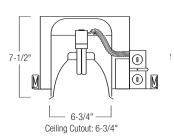
NTA-86 Gold Cone Reflector Wall Wash





7-1/8"

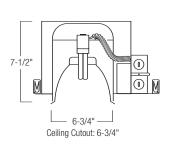
NTA-89 White Cone Reflector Wall Wash





Trim OD: 7-1/8"

NTA-87 Chrome Cone Reflector Wall Wash

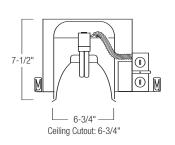




Trim OD:

7-1/8"

NTA-103 Baffle Cone Reflector Wall Wash





Baffle: Black (B), White (W) Trim OD: 7-1/8" Baffle Depth: 1"

