500 Series STEEL DIRECT VIEW LED EXIT

Approvals: Model Number:

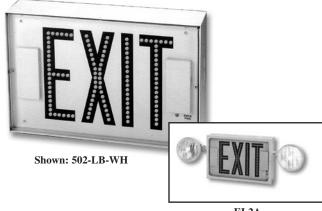
Type: Job:

STANDARD FEATURES

- Housing constructed of 20 gauge galvanized steel
- Red or green high intensity LEDs
- Constant uniform illumination
- Minimum of 129 LEDs spelling for word "EXIT", 7 LEDs for each arrow
- 1/8" protective polycarbonate shield
- White or Black enclosure colors
- Optional enclosure colors available
- Chevron style universal arrow
- · Reusable arrow covers
- 120/277V dual primary 60Hz input
- Short circuit protection
- · Voltage surge protection
- 25 year warranty
- 5 year pro-rated warranty on battery

BATTERY BACK-UP

- Automatic diagnostic tester available
- Trickle charge circuitry for extended battery life
- Overcharge protection provided by zener diode
- Test button located on bottom for easy testing
- LED AC/DC indicators located on exit face protected by polycarbonate shield
- Flasher/buzzer options meet ADA regulations
- Low voltage disconnect eliminates deep discharge
- Brown-out protection
- ETL recognized maintenance-free lead acid battery
- ETL listed 90 minute emergency run time, 24 hour recharge time
- EL option available

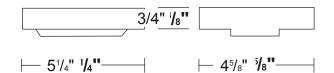


The 500 Series is the brightest most visible sign in the industry in both normal and smoke-filled environments. Constructed of durable 20 gauge steel. The 500 Series direct view exit provides bright illumination with individual LEDs spelling the word EXIT.

DIMENSIONS

Height: $8^{1}/_{2}$ " • Width: $12^{3}/_{8}$ " • Depth: $3^{3}/_{4}$ "

MOUNTING CANOPY DIMENSIONS



WARRANTY

Any component that fails due to manufacturer's defect is guaranteed for 25 years with a separate 5 year pro-rated warranty on the battery. The warranty does not cover physical damage, abuse or acts of God.

CONFORMANCE TO CODES & STANDARDS

ETL listed. Meets UL 924, NFPA 101 (Life Safety Code) NEC, OSHA and Energy Star illumination standards.



SPECIFICATIONS ARE SUBJECT TO CHANGE WITHOUT NOTICE

ENERGY EFFICIENT

Starting at only 4 watts, the Exitronix 500 series will save up to 95% of energy costs over conventional bulb signs.

CONSTRUCTION

Enclosure, cover, face plate, and mounting canopy are 20 gauge galvanized steel with baked-on, powder coated paint. Face plate has 3/4" black letters with red or green LEDs. 1/8" polycarbonate shield protects LEDs from impact. *Optional face plates are available.

MAINTENANCE-FREE

NEVER CHANGE ANOTHER BULB!!! LEDs (Light Emitted Diodes) are rated for 1.7 million hours (194 years) without failure, cutting replacement costs 100% over conventional bulb signs.

INSTALLATION

Installs in minutes with easy-to-read instructions and detailed diagrams. No special hardware or tools necessary. Internally housed components and battery eliminate the use of a canopy when back mounting single faced exits. Mounting canopy included.

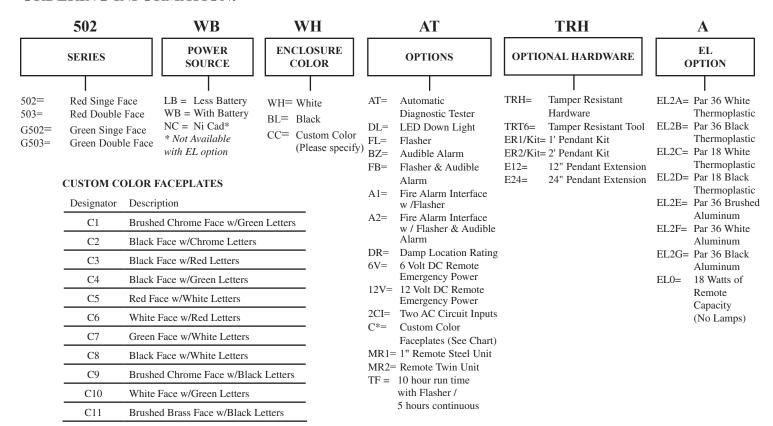
AUTOMATIC DIAGNOSTIC TESTER

This multifunctional option automatically analyzes the operating condition of the sign every seventh day and provides a visual warning if failure has occurred.

EMERGENCY LIGHTS

Emergency lights are single or double face compatible with field selective top or side mounting. Choice of 1 or 2 lights with each utilizing a 6 volt, 5.4 watt high intensity incandescent lamp. Flashing LED display in emergency mode is standard with emergency lights.

ORDERING INFORMATION:



YOUR LOCAL REPRESENTATIVE IS:



A DIVISION OF THE

BARRON LIGHTING GROUP

1911 W. Parkside Lane • Phoenix, AZ 85027 (800) 533-3948 • Fax: (623) 580-8948 www.exitronix.com • www.barronltg.com